


# LT3BC400400-G | DATASHEET

## High-power LED backlights with integrated driver











#### **SPECIFICATIONS**

#### **Lighting specifications**

Illumination area height	(mm)	400
Illumination area width	(mm)	400
Number of LEDs		2304
Light color, peak wavelength		green, 525 nm
Spectral FWHM	(nm)	35
Illuminance, continuos <sup>1</sup>	(klux)	62
Irradiance, continuos <sup>1</sup>	(W/m <sup>2</sup> )	139
Illuminance, boosted <sup>1</sup>	(klux)	107
Irradiance, boosted <sup>1</sup>	(W/m <sup>2</sup> )	259
Illuminance, strobe <sup>1</sup>	(klux)	267
Irradiance, strobe <sup>1</sup>	(W/m <sup>2</sup> )	752
Diffuser		yes
Collimation film		optional

#### **Mechanical specifications**

Height	(mm)	408.0
Width	(mm)	426.0
Thickness	(mm)	24.0
Mass	(g)	2825
Clamping system		4x M4 threaded holes
Environment		
Operating temperature	(°C)	0-40
Storage temperature	(°C)	0-50
Operating relative humidity	(%)	20-85, non condensing
Installation		Indoor use only
IP rating		IP54

#### **KEY ADVANTAGES**

#### **High-power light output**

**Built-in driver** for continuous and strobe operations

### **Industry standard 5 PIN M12 Connector**

with PNP/NPN/analog dimming input

Optional collimating, polarizing and protective filters Compact & robust design with reduced thickness (24 mm) and thin

Automatic shutdown in case of overheating

The LT3BC series features high-performance LED backlights designed to provide high-power light output, excellent uniformity and contrast thanks to high-efficiency LEDs.

### **Electrical specifications**

Operating mode		Continuous and strobe
Supply voltage	(V)	24
Current, continuos	(mA)	3840
Power consumption, continuos	(W)	92
Current, boosted	(mA)	7680
Power consumption, boosted	(W)	184
Pear current, strobe	(mA)	25600
Peak power consumption, strobe	(W)	614
Min pulse duration	( $\mu$ s)	3
Max pulse duration	(ms)	10
Max duty cycle	(%)	10
Typical pulse delay	(ns)	300
Typical jitter	(ns)	10
		PNP logic input,
I/O interface		NPN dimming input,
		analog dimming input
Connector		M12 straight plug
Connector		male connector
Included cable	•	2x 20 cm pigtail

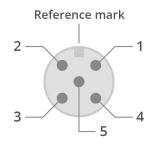
#### **Eye safety**

Risk group (CEI EN 62471:2010) Exempt

<sup>&</sup>lt;sup>1</sup> At emitting surface.



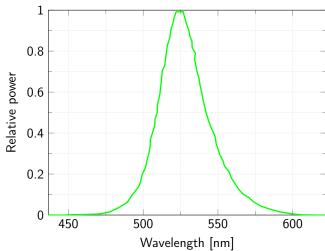
#### **CONNECTOR PINOUT**



Device side

Pin	Function
1	+24Vdc
2	NPN
3	GND
4	PNP
5	Analogue dimming (0-10V)

## LED color spectrum



## **COMPATIBLE PRODUCTS**

Full list of compatible products available here.



A wide selection of innovative machine vision components.